Heavy Duty Dual Wheel

Load Capacity: 820 to 9,600 lbs.

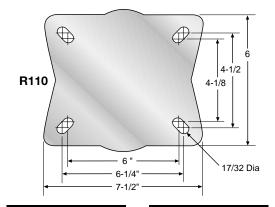
Quality Features

• INTEGRALLY FORGED KING PIN. Solid king pin is integrally forged with upper raceway using SAE-1050 quality grade steel. Used with a slotted nut to allow for proper bearing adjustment whenever necessary.

Designed to be virtually indestructible!

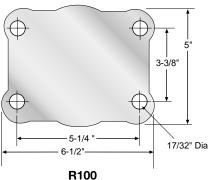
- HOT FORGED STEEL CONSTRUCTION Top plate, yoke base and bearing retainer are hot forged using SAE-1050 hardening quality steel. Raceways are precision machined for 5/8" hardened chrome steel load bearings and tapered thrust bearing.
- FLAME HARDENED SWIVEL RACEWAY. All bearing raceways are flame hardened to extend service life, reduce brinelling from shock loads, and to generally improve swivel performance.





CAST IRON HUB MOLD-ON POLYURETHANE





 \oplus 8-1/2"" 21/32" Dia. 8-1/2" R120

CAST IRON HUB

CAST IRON









Wheel Selection



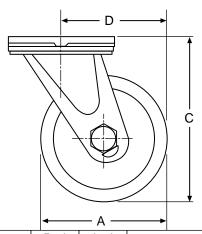
Universal Wheel Brake

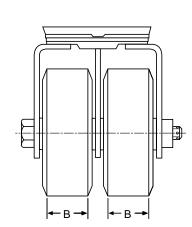
The strongest, most positive foot-operated caster available. Once locked, this brake cannot be forced open under any amount of abuse until the foot bar is raised to the unlocked position. Works equally well on hard tread or soft tread wheels. Is fully adjustable to compensate for wheel wear, and is even effective on wheels with thread guards or tapered roller bearings. All parts, according to their mechanical functions, stresses, strains and wear are heat treated for longer life.



Heavy Duty Swivel Lock

This husky, plunger-type swivel lock, with cast malleable iron body can be welded to any of the heavy-duty casters.





Diameter	Tread Width	Load Capacity	Wheel Material	Bearing	Swivel Part Number	Rigid Part Number	Approx. Weight	Overall Height	Swivel Radius
\varnothing		LBS					LBS		
6	2	600	SOFT POLY / CAST IRON HUB		TSC-102-6-PS8	TRC-102-6-PS8	25	8-1/2	5-1/2
		820	MOLD-ON RUBBER		TSC-102-6-RS	TRC-102-6-RS			
		2500	POLYURETHANE / CAST IRON HUB		TSC-102-6-PS	TRC-102-6-PS			
	2½	960	SOFT POLY / CAST IRON HUB	TAPERED ROLLER	TSC-100-6-PS8	TRC-100-6-PS8			
		300	GOLLI GEL / GAGT IKONTIOB		TSC-101-6-PS8	TRC-101-6-PS8	29	8	5-1/4
		1800	MOLD-ON RUBBER		TSC-100-6-RS	TRC-100-6-RS	29	8-1/2	5-1/2
		1000	625 611 11625211		TSC-101-6-RS	TRC-101-6-RS	28	8	5-1/4
		3000	POLYURETHANE / CAST IRON HUB		TSC-100-6-PS	TRC-100-6-PS	30	8-1/2	5-1/2
		4000			TSC-101-6-PS	TRC-101-6-PS	29	8	5-1/4
8	3	1600	MOLD-ON RUBBER	TAPERED ROLLER	TSC-110-8-RS	TRC-110-8-RS	51 68 - 52 - 69	11	6-1/2
		1700	MOLD-ON RUBBER		TSC-120-8-RS	TRC-120-8-RS			
		2050	SOFT POLY / CAST IRON HUB		TSC-110-8-PS8	TRC-110-8-PS8			
		4000	POLYURETHANE / CAST IRON HUB		TSC-110-8-PS	TRC-110-8-PS			
		2050	SOFT POLY / CAST IRON HUB		TSC-120-8-PS8	TRC-120-8-PS8			
		5000	POLYURETHANE / CAST IRON HUB		TSC-120-8-PS	TRC-120-8-PS			
10	2 ½	1600	MOLD-ON RUBBER	TAPERED ROLLER	TSC-122-10-RS	TRC-122-10-RS	66	13	7-1/2
		2160	SOFT POLY / CAST IRON HUB		TSC-122-10-PS8	TRC-122-10-PS8			
		5000	POLYURETHANE / CAST IRON HUB		TSC-122-10-PS	TRC-122-10-PS			
	3	2000	MOLD-ON RUBBER		TSC-110-10-RS	TRC-110-10-RS	74	12-1/2	
					TSC-120-10-RS	TRC-120-10-RS	95	13	8
		2400	SOFT POLY / CAST IRON HUB		TSC-110-10-PS8	TRC-110-10-PS8	75	12-1/2	7-1/2
		5000	POLYURETHANE / CAST IRON HUB		TSC-110-10-PS	TRC-110-10-PS			
		2400	SOFT POLY / CAST IRON HUB		TSC-120-10-PS8	TRC-120-10-PS8	- 96 100 - 101	13	8
		6000	POLYURETHANE / CAST IRON HUB		TSC-120-10-PS	TRC-120-10-PS			
	4	2800	MOLD-ON RUBBER		TSC-126-10-RS	TRC-126-10-RS			8-1/2
		3120	SOFT POLY / CAST IRON HUB		TSC-126-10-PS8	TRC-126-10-PS8			
		8400	POLYURETHANE / CAST IRON HUB		TSC-126-10-PS	TRC-126-10-PS			
11	5	3600	MOLD-ON RUBBER	TAPERED ROLLER	TSC-130-11-RS	TRC-130-11-RS	123 - 124	14-1/2	9
		4080	SOFT POLY / CAST IRON HUB		TSC-130-11-PS8	TRC-130-11-PS8			
		9000	POLYURETHANE / CAST IRON HUB		TSC-130-11-PS	TRC-130-11-PS			
12	4	3200	MOLD-ON RUBBER	TAPERED ROLLER	TSC-130-12-RS	TRC-130-12-RS	114	15-1/2	9-1/2
		3600	SOFT POLY / CAST IRON HUB		TSC-130-12-PS8	TRC-130-12-PS8	- 115		
		9600	POLYURETHANE / CAST IRON HUB		TSC-130-12-PS	TRC-130-12-PS			